

User Guide: Student

Mawhiba English Preparation Program



Access to Service



Via the Website

You can register on the website via any tablet or personal computer and go to the website: www.mawhiba.org



Via Mobile Application





Steps



Log in to your account on Mawhiba website and browse the list of services

Access to register for the service and request participation

Submit an application to participate and register



Confirm personal and educational data and acknowledge the conditions

Choose the program

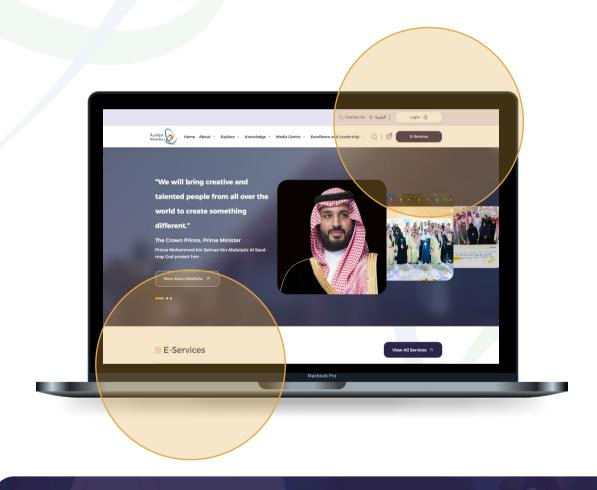
Payment of fees

We wish you a distinguished digital experience



Registration Steps

- 1 Log in through Mawhiba website: www.mawhiba.org
- From the homepage you can select the "E-Services" Button.



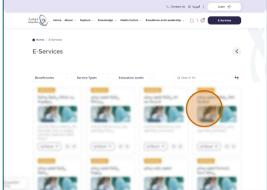
✓ Note

Registration in the program must be open and your nomination accepted in order to be able to access the program registration page. You can also log into the program directly through the link sent to you via text message or email sent to you.



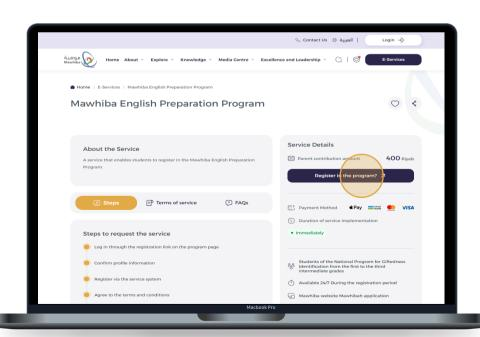
Access to register for the Service: Mawhiba English Preparation Program

On the E-Services screen
 Click on The service Link



3 Submit a "Registration Request"

On the service details screen Click on (Register) Button.

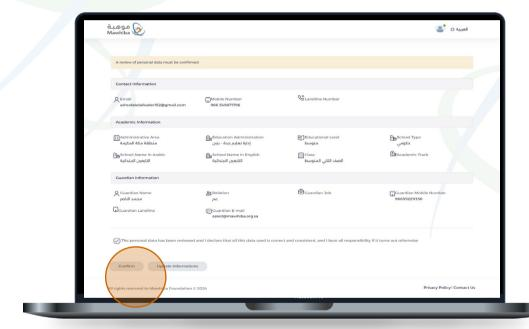






Confirm your Personal and Educational Information

- In this step, your personal data and contact information will appear to ensure that they are correct and updated.
- You need to update your educational information..
- Then, agree on the Information Validity Statement... then click on the (**Confirm**) Button.





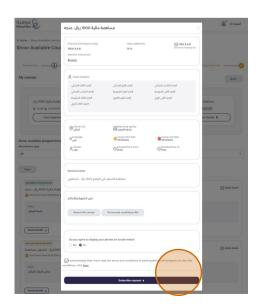
5 Choosing the Program or Training Course

A program list screen will appear for you to choose the required program.
 Choose the program you want to register.



- Click on the required program to display the program details, name, city, field and dates, as well as the program fees.
- Review the terms, payment instructions and acknowledge them.

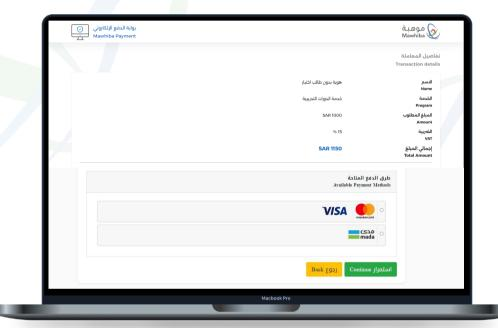
then click on the (Subscribe request) Button.





6 Payment of Fees

 After agreeing to the terms and conditions and clicking on the request to participate, a fee payment screen will appear to issue a payment invoice and complete the payment to confirm your registration in the program:



✓ Note

You must ensure that the payment process is completed on time to avoid cancellation of the participation request. You can view the program details at any time by accessing the service and reviewing the details of the participation requests you have submitted.



نتمنى لكم تجربة رقمية مميزة We wish you a Distinguished Digital Experience



www.mawhiba.org





